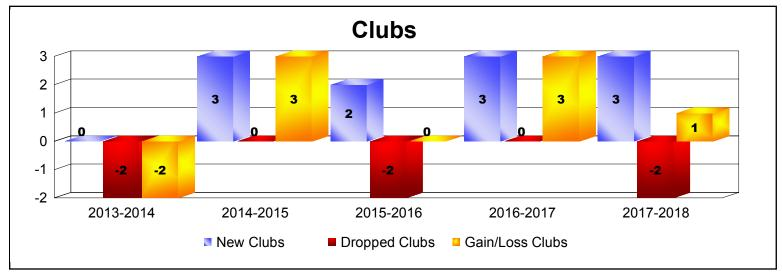
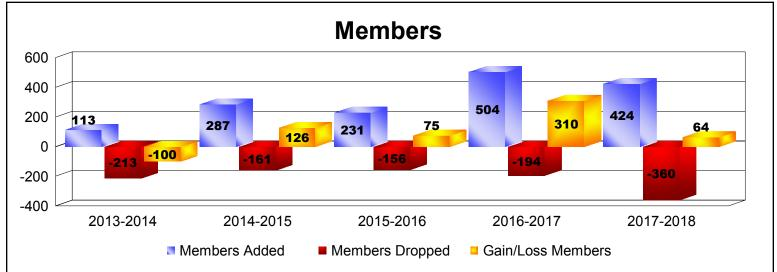
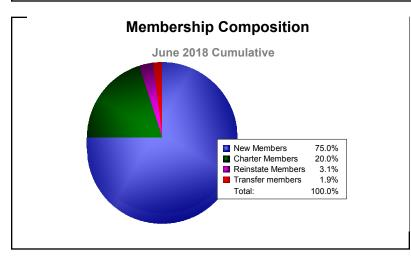
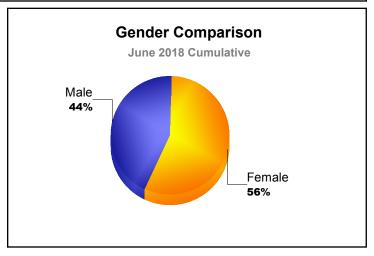
District D 6 As of June 2018 Cumulative

Year	New Clubs	Dropped Clubs	Gain/ Loss Clubs	New Members	Charter Members	Reinstate Members	Transfer Members	Total Member Added	Total Members Dropped	Gain/ Loss Members
2013-2014	0	-2	-2	106	4	3	0	113	-213	-100
2014-2015	3	0	3	177	86	24	0	287	-161	126
2015-2016	2	-2	0	180	46	5	0	231	-156	75
2016-2017	3	0	3	394	90	17	3	504	-194	310
2017-2018	3	-2	1	318	85	13	8	424	-360	64
Average	2	-1	1	235	62	12	2	312	-217	95









MBR0065 Page 1 of 1 8/27/2018 9:27:42AM